# Moonstone Pendant

**MSPE** 



#### Materials

Handmade fiberglass with marble dust finish, thermoformed glass with handmade Battuto finish.

### **Power Input**

110-120V 50-60Hz

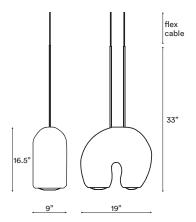
Recommended Light bulbs available on request.



MOONSTONE PENDANT ARCH

CONFIGURATION





Light Source (not included): 2x GU10 Lightbulb, max. 8.3W Weight included canopy: -9 lbs Minimum Drop Height:

ARCH

24"

18" | flex cable | 35.5"

Light Source (not included): 3x GU10 Lightbulb, maximum 8.3W Weight included canopy: -10 lbs Minimum Drop Height:

27.5"

NEST

11" 29.5"


Light Source (not included):
4x GU10 Lightbulb, maximum 8.3W
Weight included canopy:
-11 lbs
Minimum Drop Height:
21"


SHELL

STEP 2 - CHOOSE YOUR METAL FINISH

METAL FINISH

MODEL (UNIT: IN)









Black Fabric Flex Cable

Drop height adjustable on site:

157" 393"



# White Fabric Flex Cable

Drop height adjustable on site:

157" 393"



## Metal tube

Specify your Drop height in inches to our sales team.

No cable showing Not adjustable on site

MADE TO ORDER

### STEP 4 - CHOOSE YOUR CANOPY

CANOPY

# + STANDARD CANOPY

A. We provide a D120 canopy as standard, available in the following finishes:

D120 | Ø5" X 1.5"



WHITE

\*Custom Canopy Colour (RAL Classic) available on request BLACK

MATCHING FINISH